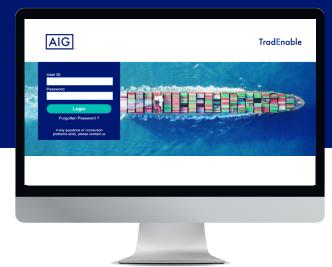


AIG QUICK REFERENCE GUIDE

TradEnable Portal Portal Functionality



Overview

AIG's new TradEnable system allows Brokers and Policy Holders to administer and track policy activity via the **TradEnable Portal**. Initial functionality includes the ability to add new Buyers/limits to an existing policy, update limits for an existing Buyer, and cancel existing limits.

You can also use the Portal to create and manage other users from your organization.

The Portal is divided into an Insured Portal and a Broker Portal.

Insured Portal

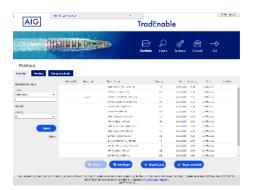
The Insured Portal is available to Brokers and Policy Holders.

When you log in as a Broker a dropdown menu at the top of the screen allows you to select the Policy Holder you wish to work with.

Insured 123-INSURED

Policy Holder selection dropdown for Brokers

If you are a Policy Holder, the Portal will open onto the **Portfolio** page for your policy, or the default homepage you have set within your preferences (Profile Management).



Portfolio Page

From the Portfolio page, both Brokers and Policy Holders can perform the following tasks:

View Limits

The Portfolio page opens in grid form, detailing the limits of all the buyers for your policy. There is a filter section to the left which allows you to filter the list according to various criteria.

Add a Buyer/limit

Broker and Policy Holders can use the portal to add a buyer and subsequently request a limit. This functionality can be accessed from the **Add Buyer** (Add Buyer button.

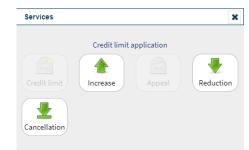
View historical detail of the policy

The Application History option can be accessed by hovering over the **View** button in the menu bar and clicking on **Application History** from the menu. This will list all types of requests (credit limit, appeal, increase, reduction, and cancellation) previously made for the policy. To return to the Portfolio, you can click on the **Portfolio** icon from the same menu.

Make a limit request for the selected existing buyer

If you click on a buyer, the **Detail button** becomes activated. When you click on this button, you will see more information related to the selected buyer and use the **Services button** to request an increase, decrease or cancellation of that Buyer's limit.

For a previous restrictive limit granted, you can appeal the decision as well and eventually provide additional information to the Underwriter who will review your appeal request.



Services available for selected Buyer

View user documentation for the Portal

User Guides covering all aspects of the Portal functionality may be accessed by hovering over the **View** icon in the menu bar at the top of the page and clicking on **User Guide** from the menu.

Add Policy Holder users

Brokers and Policy Holders can add or modify Portal users by hovering over the **Action** button and clicking on **User Management** from the menu. Policy Holder users do not have access to the **Broker** space.

Manage your User profile

As a Policy Holder user, you can manage your own Portal user profile. Hovering over the **Action** button and clicking on **Profile Management** from the menu will allow you to change details of your user profile and change your password using the **Password** button. Once you have made changes to your profile, click on the **Submit** Submit button to save your changes.

Broker Portal

Broker users have access to all the functionality in the **Insured** Portal.

Additionally, Broker users can access the **Broker space** by clicking on the **Broker space** button in the top right corner of the screen.

The landing screen of the Broker space displays the Inbox showing an overview of all pending transactions (new submissions, quotes, mid term adjustments, and renewal applications) and their status. By clicking on a transaction, you can see further details of the transaction and view any attached documents relating to that transaction.

AIG				TradEnable				
	ţ	LARIN REPORT			Q 55.00	© [₿] Action₄	© Contact	 ыл
BROKER	IPACE							
Cote	7/24	Policy	insured / Prospect	Insurance type		OD	\$35a	
1000000	MTA		100.000	Whole turnover		-	Quote in progress	
100000	ATA			Whole turnover		-	New	
100302	Reneval			whole turnover		-	Policynerwalrequest	
100000	Renewal			whole turnover		-	Policyreneval request	
10000	Reneval			Whale turnover		-	Pelicyreneval request	
100302	Reneval			Whole turnover			Policyreneval request	
190300	Renewal			Whole turnover		-	Petrcyrenewal request	
1100302	Reneval	The second second second	The second se	Whole turnover		-000	Policyreneval request	
10000	Renewal	1000	1000	Whole turnover		-	Policy reneval request	
100200	Reneval	the second se		Whole turnover		-	Policy renewal request	
100202	Reneval		100 July 100 July 100	Whole turnover			Create quote	
10000	Reneval		the second se	Whole turnover		-462.00	Create quote	
1100382	Reneval	the second se	the second s	Whole turnover			Policy reneval request	
100000	Renewal		and a second second	Whale turnover		-	Policy renewal request	
100200	Revenuel	the second se	the second s	Whole turnover		-	Policy renewal request	
1000	Reneval		the second se	Selected Obligor		-	Policyreneval request	
100.000	Quote			Whale turnover		-	Sent	
100.002	Quote	and the second s		Whole turnover		-	Accepted	

Broker space Inbox

In addition, the following functionality is available to Broker users:

View Portfolio

The **View** D button displays a list of all AIG policies, including Policy **Periods**, **Premiums**, and **Commissions**.

Contact AIG via email

Clicking on the **Contact** 阕 button will open a new email in your default email application if you wish to contact AIG directly.

Exit the Portal

You can exit the Portal by clicking on the **Exit** \rightarrow button.

Add Broker users

Broker users can add or modify Portal users by hovering over the **Action** button and clicking on **Broker User Management** from the menu. Broker users can access all functionality in the **Broker** space and access and manage policy information for all Policy Holders they have brokered via the **Insured** space.

Manage your User profile

As a Broker user, you can manage your own Portal user profile. Hovering over the **Action** button and clicking on **Profile Management** from the menu will allow you to change details of your user profile and change your password using the **Password** Password button. Once you have made changes to your profile, click on the **Submit** submit button to save your changes.

Contact AIG via email

Clicking on the **Contact** log button will open a new email in your default email application if you wish to contact AIG directly.

Exit the Portal

You can exit the Portal by clicking on the **Exit** \rightarrow button.



American International Group, Inc. (AIG) is a leading global insurance organization. AIG member companies provide a wide range of property casualty insurance, life insurance, retirement solutions, and other financial services to customers in approximately 80 countries and jurisdictions. These diverse offerings include products and services that help businesses and individuals protect their assets, manage risks and provide for retirement security. AIG common stock is listed on the New York Stock Exchange. Additional information about AIG can be found at www.aig com | YouTube: www.youtube.com/aig| Twitter: @AIGinsurance www.twitter.com/AIGinsurance | LinkedIn: www.linkedin.com/company/aig. These references with additional information about AIG have been provided as a convenience, and the information contained on such websites is not incorporated by reference herein. AIG is the marketing name for the worldwide property-casualty, life and retirement, and general insurance operations of American International Group, Inc. For additional information, please visit our website at www.aig.com. AII products and services are written or provided by subsidiaries or affiliates of American International Group, Inc. Products or services may not be available in all countries and jurisdictions, and coverage is subject to underwriting requirements and catual policy language. Non-insurance products and services may be provided by udependent third parties. Certain property-casualty coverages may be provided by a surplus lines insurers. do not generally participate in state guaranty funds, and insured services may be provided.